SMART SEQUENCE SIMILARITY SEARCH (S 4) SYSTEM

A Project

Presented to the

Faculty of

California State University,

San Bernardino

In Partial Fulfillment

of the Requirements for the Degree

Master of Science

in

Computer Science

by

Arokiya L. M. Joseph

December 2006

SMART SEQUENCE SIMILARITY SEARCH (S 4) SYSTEM

A Project

Presented to the

Faculty of

California State University,

San Bernardino

by

Arokiya L. M. Joseph

December 2004

Approved by:

Dr. Keith Schubert, Chair, Computer Science

Date

Dr. Anthony Metcalf, Co-Chair, Biology

Dr. Arturo Concepcion, Computer Science

Dr. Ernesto Gomez, Computer Science

ABSTRACT

Smart Sequence Similarity Search (S⁴) system is web based system to conduct sequence similarity searching on public molecular sequence databases EMBL-EBI and NCBI. Sequence Similarity Searching against molecular sequence databases is commonly used by molecular biologist to clarify biochemical and physiological features of newly discovered genes and proteins.

 S^4 system provides powerful user interfaces to access the NCBI and EMBL-EBI databases using BLAST and FASTA programs respectively. S^4 system also allows the molecular biologists to keep a record of their searches conducted in different databases. S^4 system also provides interfaces for the molecular biologists to share their results with other molecular biologist in academic environment.

S⁴ system is developed using Servlet and JSP technology. The NCBI and EMBL-EBI databases are accessed through the NCBI QBLAST service and WSFasta web service offered by the NCBI server and EBI server respectively. The persistent data of the system are supported by MySQL server. S⁴ system can be accessed from anywhere through internet. ACKNOWLEDGEMENTS

TABLE OF CONTENTS

ABSTRACT defined.
ACKNOWLEDGMENTS iv
LIST OF TABLES ix
LIST OF FIGURES x
LIST OF PROGRAM LISTINGSxi
CHAPTER ONE: INTRODUCTION
1.1 Background 2
1.1.1 Introduction to Similarity Search 3
1.1.2 Algorithms for Similarity Search 4
1.1.3 Online Tools for Similarity Search 6
1.1.4 Web Services Error! Bookmark not defined.
1.1.5 Web Services Error! Bookmark not defined.
1.2 Purpose of the Project Error! Bookmark not defined.
1.3 Organization of this Documentation
CHAPTER TWO: SOFTWARE REQUIREMENTS SPECIFICATION
2.1. Introduction Error! Bookmark not defined.
2.1.1 Purpose Error! Bookmark not defined.
2.1.2 Scope Error! Bookmark not defined.
2.1.3 Definitions, Acronyms, and Abbreviations
2.1.4 Overview Error! Bookmark not defined.
2.2. Overall Description 22
2.2.1 Product Perspective Error! Bookmark not defined.

2.3 Specific Requirements Error! Bookmark not defined.

2.3.1 External Interfaces Error! Bookmark not defined.

2.3.2 Performance Requirements...... 42

2.3.2 Software System Attributes...... 42

CHAPTER THREE: WEB SERVICES

3.1 Web Services: Introduction Error! Bookmark not defined.

3.2 Web Services: Behind the Scene Error! Bookmark not defined.

3.3 EBI Web Service... Error! Bookmark not defined.

3.4 NCBI QBLAST..... Error! Bookmark not defined.

CHAPTER FOUR: DESIGN OF S⁴ SYSTEM

4.1 System Design..... Error! Bookmark not defined.

4.1.1 System Overview Error! Bookmark not defined.

4.1.2 The Controller Error! Bookmark not defined.

4.1.3 NCBI QBLAST Invoke Model Error! Bookmark not defined

4.1.4 Fasta Web Service Invoke Model Error! Bookmark not d

4.1.5 Database... Error! Bookmark not defined.

4.2 System Architecture Error! Bookmark not defined.

4.2.1 Overview... Error! Bookmark not defined.

4.2.2 Package csusb.s4. Error! Bookmark not defined.

4.3.3 Sub-Package: csusb.s4.controller Error! Bookmark not

4.3.4 Sub-Package: csusb.s4.blast Error! Bookmark not defi

4.3.4 Sub-Package: csusb.s4.fasta Error! Bookmark not defi

4.3 Detailed Design... Error! Bookmark not defined.

4.3.1 NCBI QBLAST Invocation Error! Bookmark not defined.

4.3.2 Fasta Web Service Invocation **Error! Bookmark not def** CHAPTER FIVE: SOFTWARE QUALITY ASSURANCE

5.1 Introduction 6	59
5.2 Unit Test 6	59
5.3 Integration Test	1
5.4 System Test	73
CHAPTER SIX: MAINTENANCE AND USERS MANUAL	
6.1 Maintenance Manual	75
6.1.1 Directory Organization	75
6.1.2 Re-Compile the S ⁴ System Source Code	78
6.1.3 Installing the S ⁴ System on Tomcat Server	19
6.2 Users Manual 8	80
6.2.1 Login Page Error! Bookmark not defined	ι.
6.2.2 Search Page. Error! Bookmark not defined	ι.
6.2.3 Result Page. Error! Bookmark not defined	ι.
6.2.4 Profile Page 11	.3
6.2.5 Group Page Error! Bookmark not defined	۱.
6.2.6 S4 page Error! Bookmark not defined	ι.
CHAPTER SEVEN: CONCLUSIONS AND FUTURE DIRECTION	

BIOBLIOGE	RAPHY.	••	••	•••	•	••	•	•••	•	•	••	•	••	• •	••	•	••	•	••	•	•	•••	•	• •	•	•	••	129
APPENDIX	A		•••		•		•		•	•															•			129

LIST OF TABLES

Table	4.1.	Axis Generate	ed Java Classes	69
Table	5.1.	Report of S^4	Unit Test	69
Table	5.2.	Report of S^4	Integration Test	72
Table	5.3.	Report of S^4	System Test	73

LIST OF FIGURES

Figure	2.1.	S ⁴ Deployment Diagram 24
Figure	2.2.	S ⁴ Use Case Diagram Error! Bookmark not defined.
Figure	3.1.	Web Services: Behind the Scene Error! Bookmark not defin
Figure	3.2.	Message Flow Diagram-EBI Web Services Error! Bookmark no
Figure	4.1.	Design of S ⁴ System Error! Bookmark not defined.
Figure	4.1.	Request/Response Flow-JSP Page Error! Bookmark not defin
Figure	4.2.	csusb.s4 Package Diagram 115
Figure	4.3.	csusb.s4.controller Sub-Package Diagram Error! Bookmark
Figure	4.4.	csusb.s4.blast Sub-Package Diagram 115
Figure	4.5.	csusb.s4.fasta Sub-Package Diagram 115
Figure	4.6.	S ⁴ System Login Page 115
Figure	4.7.	S ⁴ System Search Page 115
Figure	4.8.	S ⁴ System Result Page 115
Figure	4.9.	S ⁴ System Profile Page 115
Figure	4.10.	S ⁴ System Group Page 115
Figure	4.11.	S ⁴ System S ⁴ Page 115

LIST OF PROGRAM LISTINGS

Listing 4.1. Pseudo Code of NCBI QBLAST InvocationError! Bookmark not

Listing 4.2. Pseudo Code of WSFasta Web Service Invocation..... Error! Bookmark not defined.

CHAPTER ONE

INTRODUCTION

1.1 Background

As we are entering the genomic era, high throughput technologies, such as large-scale sequencing, gene expression profiling, single-nucleotide polymorphism (SNP) discovery, and proteomics, become more and more developed and commonly used in laboratories. One of the net results of the advance of these technologies is the discovery of thousands of novel DNAs and proteins every month.

DNA is the basic carrier molecule of the genetic code of most organisms. An organism's total DNA complement is called its genome. DNA is usually represented by its sequence of nucleotide bases consisting of Adenosine (A), Thymine (T), Cytosine (C), and Guanosine (G). The genetic information encoded in DNA can be transcribed into mRNA, which is then translated into proteins. Protein can also be represented by a sequence of characters, which are the abbreviations of twenty different types of amino acid residues, protein's basic building block. Protein must form stable tertiary structures to be functional.

Therefore, DNA and protein can both be represented by a sequence of characters.

These DNA and protein sequences are usually deposited and stored in the public databases and can be retrieved by the researchers. It should be noted that it is not the sequence itself, but the function of the sequence that is the most interesting. The functions of many sequences, especially from model systems such as yeast, bacteria, mouse, and human, have been determined experimentally. However, the majority of sequences in sequence databases do not have known functions, and hence function prediction is in high demand. Consequently, sequence similarity searches against databases have become a mainstay of bioinformatics, partially because of the maturity of sequence alignment algorithms and the availability of high quality similarity search tools on the Internet.

1.1.1 Introduction to Similarity Search

Similarity searching is the application of knowledge gained from previous experiments to the problem of discovering the biochemistry and physiology of a newly discovered gene or its protein product. In practice, the sequence of interest is compared to every sequence in a

sequence database, and the similar ones are identified. If a query sequence is similar to a database sequence of known function, structure, or biochemical activity, the query sequence is predicted to have the same function, structure, or biochemical activity. The strength of these predictions depends on the quality of the alignment between the sequences. Sequence alignment is to put two sequences together to find common patterns within sequences. The purpose of making alignments is to discover whether or not sequences are homologous or derived from a common ancestor gene, which implies similar function. If an alignment can be found that would rarely be observed between random sequences, the sequences are predicted to be related with a high degree of confidence.

1.1.2 Algorithms for Similarity Search

There are three major algorithms widely used in sequence similarity searching, Smith-Waterman [B1], FASTA (pronounced FAST-Aye)[B2], and BLAST (Basic Local Alignment Search Tools) [B3]. The different algorithms add different restrictions to the simple model of sequence evolution on which similarity searching is based.

Smith-Waterman is the most rigorous algorithm and does not place any heuristic restrictions on the evolutionary model [B1]. It is mathematically rigorous, and guaranteed to find the best scoring alignment between the pair of sequences being compared [B1]. FASTA stands for FAST-ALL, reflecting the fact that it can be used for a fast protein comparison or a fast nucleotide comparison. The high speed of this program is achieved by using the observed pattern of word hits to identify potential matches before attempting the more time consuming optimized search. Not every word hit is investigated, instead the program initially looks for segments containing several nearby hits [B4]. The BLAST programs are a set of sequence comparison algorithms used to search sequence databases for optimal local alignments to a query. The BLAST algorithm uses a word based heuristic similar to that of FASTA [B3]. The BLAST programs improved the overall speed of searches while retaining good sensitivity by breaking the query and database sequences into fragments ("words"), and initially seeking matches between fragments. Word hits are then extended in either direction in an attempt to generate an alignment [B5].

Both BLAST and FASTA place additional restrictions on the alignments that they report in order to speed up their operation. The actual pattern of evolutionary changes between the query sequence and any homologues in the database can be incompatible with the heuristic restrictions imposed by either BLAST or FASTA. Alternatively the additional selectivity that results from these restrictions can sometimes be an advantage. Because of the mathematical rigor and lack of restrictions, the Smith-Waterman algorithm is more sensitive than either BLAST or FASTA [B6]. This additional sensitivity comes at the price of being a very much slower way to search a sequence database than are either BLAST or FASTA [B6].

1.1.3 Online Tools for Similarity Search

BLAST programs are available interactively through a public database server at the National Center for Biotechnology Information (NCBI) (http://www.ncbi.nlm.nih.gov). FASTA has recently become available interactively at the European Bioinformatics Institute (EBI) (http://www.ebi.ac.uk/fasta33/). Results can also be sent to users by email from FASTA server. Because the Smith-Waterman algorithm is slow, there are

very limited implementations of this algorithm for large scale similarity searches. However, there are efforts to better implement the Smith-Waterman algorithm [B7]. Right now, several servers provide similarity search services based on Smith-Waterman algorithm by emailing the results to the user, but interactive online tools is still not available. The largest Smith-Waterman based similarity search server with the most functionality is provided by DNA Data Bank of Japan (DDBJ). The program is called S&W SEARCH (http://www.ddbj.nig.ac.jp/E-mail/homology.html). 1.1.4 Web Services

A Web service is a software system designed to support interoperable machine-to-machine interaction over a network. It has an interface described in a machineprocessable format (specifically WSDL). Other systems interact with the Web service in a manner prescribed by its description using SOAP messages, typically conveyed using HTTP with an XML serialization in conjunction with other Web-related standards. Web services can perform encapsulated business functions, ranging from simple request-reply to full business process interactions. The project utilizes a simple request-reply business function

offered by the NCBI and EMBL-EBI database servers. The web services architecture and implementation is discussed in detail in chapter 3.

1.2 Purpose of the Project

Web Services technology brings into the bioinformatics community a new development concept in which users can access all data and applications hosted in the main research centers (EBI, DDBJ, KEGG, NCBI, etc) as if they were installed in their local machines, providing seamless integration between disparate services. The project takes one step in that direction to integrate the sequence similarity searching at EBI and NCBI by using web services. The project is also intended to allow the molecular biologists to save their searches and acts a log book for their sequence similarity searches. It also allows the molecular biologist to share their sequences and results with other researchers thereby enabling intellectual discussion on interested sequences.

The project also integrates the expert system developed by Ms. Zhuo Chen to provide expert knowledge to help users choose the best search algorithm with the most reasonable parameter settings, so that optimal search

results can be obtained. The choice of algorithms and their specific parameters could become very challenging for similarity search users, especially for those who are at the beginner level. Thus the integration of the expert system allows the users to use the expert system if they are unsure are not familiar with sequence similarity search.

1.3 Organization of this Documentation

The remaining sections of this documentation will be organized as follows: Chapter 2 describes the software requirements specification. Chapter 4 describes web services its architecture and implementation in the project. Chapter 5 provides a description of the system architecture and detailed design. Chapter 6 is the maintenance and users manual. Finally, Chapter 7 concludes the project and lists suggestions for future developments.

CHAPTER TWO

SOFTWARE REQUIREMENT SPECIFICATION

2.1 Introduction

2.1.1. Purpose

This Software Requirements Specification (SRS) documents the agreements concerning the purpose, characteristics and specific requirements of the proposed web-based CSUSB sequence similarity search system - Smart Sequence Similarity Search System (S⁴). The system was developed by Ms. Zhuo Chen as the requirements for Master degree in computer science of the Department of Computer Science, California State University, San Bernardino, CA. It will be extended by Arokiya Joseph as the requirements for Master Degree in Computer Science of the Department of Computer Science, California State University, San Bernardino, CA.

2.1.2 Scope

This document specifies the software requirements for functions of the smart sequence similarity search system (S^4) to be used at CSUSB. It is one of the projects related to bioinformatics being developed at CSUSB in order to provide a comprehensive, user friendly and

personalized environment for sequence analysis to molecular biologists.

Sequence similarity searching is commonly used to help clarify the biochemical and physiological features of newly discovered genes or proteins. Sequence similarity searching is conducted on sequence databases, which is a large collection of DNA, protein, or other sequences stored on a computer. Some of the popular sequence databases include European Bioinformatics Institute databases, NCBI completely sequenced genomes and Stanford Saccharomyces Genome Database. There are three major algorithms widely used in sequence similarity searching on the sequence databases. They are Smith-Waterman, FASTA, and BLAST (Basic Local Alignment Search Tools) algorithm. BLAST algorithm is available interactively at the National Center for Biotechnology Information (NCBI)

(<u>http://www.ncbi.nlm.nih.gov</u>). FASTA algorithm has recently become available interactively at the European Bioinformatics Institute (EBI)

(<u>http://www.ebi.ac.uk/fasta33/</u>).The project aims to utilize the web services offered by the servers at NCBI and EBI and integrate the sequence similarity search on

above mentioned servers. Web Services technology enables scientists to access biological data and analyze applications as if they were installed on their laboratory computers. Similarly, it enables programmers to build complex applications without the need to install and maintain the databases and analysis tools and without having to take on the financial overheads that accompany these. Moreover, Web Services provide easier integration and interoperability between bioinformatics applications and the data they require.

The following features will be implemented in the project

• The user should be able to enter a query sequence for the sequence similarity search and choose either BLAST or FASTA algorithm and set the parameters suitably and retrieve the results from appropriate server. If the user is not familiar with sequence similarity search, he should be directed to the S4 expert system to decide the algorithm and its parameter values for sequence analysis. The expert system decides the parameters based on a sequence of questions to be answered by the user (molecular biologist).

- The user should be able to view the results of the sequence analysis and save the sequence and parameter settings if needed. The saved sequence and its corresponding algorithm and parameters are together referred as profiles.
- The user can view or delete his saved profiles. The user can also get new results for the saved profile.
- The user can create new groups and share his saved profiles with other researchers in the group. He should be able to add and delete users of the group.

Though there are many other sequence databases developed and being developed, this project does not aim to connect to the rest of the databases through web services, since NCBI and EMBL-EBI are the most sort after comprehensive databases. This project also does not aim to modify the expert system developed by Ms. Zhuo Chen.

2.1.3 Definitions, Acronyms, and Abbreviations

• Amino Acid

Amino acids are structural molecular of proteins. Each molecule contains both an amino group and a carboxyl group. Those that serve as the building blocks of proteins are alpha amino acids, having both the amino

and carboxyl groups to the same carbon atom. 20 of these amino acids are common in proteins.

• Amino Acid Sequence

The sequence or order of linkage of amino acids in a given polypeptide chain or protein. This is ultimately determined by the genetic code.

• Bioinformatics

A rapidly developing branch of biology that uses techniques and concepts from informatics, statistics, mathematics, chemistry, biochemistry, physics, and linguistics. It derives knowledge from computer analysis of biological data. These can consist of the information stored in the genetic code, but also experimental results from various sources, patient statistics, and scientific literature. Research in bioinformatics includes method development for storage, retrieval, and analysis of the data.

- BLAST Basic Local Alignment Search Tool
 It is a set of similarity search programs designed to
 explore all of the available sequence databases
 regardless of whether the query is protein or DNA.
- CSS Cascade Style Sheet

A style sheet format for HTML documents endorsed by the World Wide Web Consortium.

- CSUSB California State University, San Bernardino
- DNA Deoxyribonucleic acid

A polymer of covalently linked deoxyribonucleotides serving as the primary genetic material of most biological organisms. DNA is usually a double stranded helix of two polynucleotide chains linked by hydrogen bonds.

• DECISION TREE

Decision trees possess (typically) a single root, a set of branches from that root, interior nodes that also have branches and terminal nodes which present the classification information. Each node within the tree represents a decision point that determines which subsequent branch is followed.

• EXPERT SYSTEM

An intelligent computer program that uses knowledge and inference procedures to solve problems that are difficult enough to require significant expertise for their solutions.

• FASTA

FASTA (pronounced FAST-Aye) stands for FAST-All, is to be used for a fast protein or nucleotide comparison.

• Gene

Region of DNA that controls a discrete hereditary characteristic, usually corresponding to a single polypeptide, protein or RNA. It includes regions preceding and following the coding region as well as intervening sequences (intron) between individual coding segments (exon).

• Genome

The total gene complement, comprising the genetic information of the entire organism.

- HTML Hyper Text Markup Language
- HTTP Hyper Text Transfer Protocol
 The client/server protocol that defines how messages
 are formatted and transmitted on the World Wide Web
- IEEE Institute of Electrical and Electronics Engineers

• Java

An object oriented language developed by Sun Microsystems. Java programs are capable of running on

most popular computer platforms without the need for recompilation.

• JSP - Java Server Page

An extension to the Java servlet technology from Sun that provides a simple programming vehicle for displaying dynamic content on a Web page.

• Java Servlet

A Java application that runs in a Web server or application server and provides server-side processing, typically to access a database or perform e-commerce processing.

• JavaScript

A scripting language that is widely supported in Web browsers and other Web tools. It adds interactive functions to HTML pages, which are otherwise static.

• JDBC (Java DataBase Connectivity)

A programming interface that lets Java applications access a database via the SQL language.

• JESS

JESS is an expert system shell and scripting language written entirely in Sun Microsystem's Java language. It supports the development of rule-based expert systems

which can be tightly coupled to code written in the powerful, portable Java language.

- JRE Java Runtime Environment
- JDK Java Development Kit
- Nucleotide

It is the structural components of nucleic acids, including DNA and RNA. They consist of a pentose sugar, a phosphate and a nitrogenous base - Adenine, Cytosine, Guanine, Thymine (for DNA) or Uracil (for RNA).

• Nucleotide Sequence

It is the sequence or order of linkage of nucleotides in a given polynucleotide chain or nucleic acid. They may include both coding and non-coding sequences in DNA and RNA.

- OS Operating System
- Protein

It is a complex molecule consisting of a particular sequence of amino acids (peptides) that are joined to form a protein (polypeptides). They vary in structure according to their function.

• Proteomics

It is the study and analysis of protein structure and function. It is becoming quite an important science with the mapping of several genomes, including the human one, and the discovery of new proteins.

- RNA Ribonucleic acid
 It is a polymer formed from covalently linked
 ribonucleotide monomers.
- Rule-based Expert System

An expert system within which the knowledge base contains the domain knowledge needed to solve problems coded in the form of rules.

• Sequence Alignment

The procedure of comparing two or more protein and nucleic acid sequences by looking for a series of individual characters or character patterns that is in the same order in the sequences.

- SRS Software Requirements Specification
- S⁴ Smart Sequence Similarity Search
- Smith-Waterman algorithm
 It uses dynamic programming to find optimal local
 alignments between sequences.
- SOAP Simple Object Access Protocol

It is a standard for exchanging XML-based messages over a computer network, normally using HTTP. SOAP forms the foundation layer of the web services stack, providing a basic messaging framework that more abstract layers can build on.

- UDDI Universal Description, Discovery and Integration It is a platform independent, open framework for describing services, discovering businesses, services using the internet.
- URL Universal Resource Locator
- Web Service

A web service is a collection of protocols and standards used for exchanging data between applications or systems. Software applications written in various programming languages and running on various platforms can use web services to exchange data over computer networks like the Internet in a manner similar to inter-process communication on a single computer.

 WSDL - Web Services Description Language
 It is an XML -based language used to describe the services a business offers and to provide a way for

individuals and other businesses to access those services electronically.

• XML - Extensible Markup Language

It is a W3C initiative that allows information and services to be encoded with meaningful structure and semantics that computer and humans can understand. XML is great for information exchange, and can easily be extended to include user-specified and industryspecified tags.

• XHTML - Extensible HTML

It is an extension of HTML as an application of the XML language. XHTML enables HTML to be extended with proprietary tags.

2.1.4 Overview

Section 2.2 follows the guidelines of IEEE Std. 830-1998 IEEE Recommended Practice of Software Requirements Specifications [B18]. This section provides product perspective, a summary of product functions, a description of the characteristics of the expected users, and a list of assumptions and dependencies.

Section 2.3 presents the specific requirements for this system. They are organized by mode, following the SRS

Section 3 template shown in IEEE Std 830-1998, Annex A, Paragraph A.3 [B18].

2.2 Overall Description

Currently, the widely used programs on sequence similarity search are BLAST, FASTA and Smith-Waterman (SW) algorithm based programs. The project integrates the BLAST and FASTA similarity searching under one interface, for the convenience of molecular biologist.

2.2.1 Product Perspective

The S⁴ will be Web-based system and is connected to the external web servers of NCBI and EMBL-EBI using web services. The user interfaces will be built to be viewed on web browsers. The S⁴ system hardware interface requirement is that it must run on the existing web servers. The software interface is that it must support current versions of Netscape & Internet Explorer. The communications interface requires support for Hyper Text Transfer Protocol (HTTP).

The system will be operated 24 hours per day, 7 days per week. All actions are user- initiated. No separate backup and recovery or maintenance functions are required

as that is handled by system administration on the hosting server machine.

<u>2.2.1.1 System Interfaces</u>. The system is three-tier architecture.

- 1. The first tier is the presentation tier that displays the user interface in a web browser via HTML.
- 2. The second tier is the web server that uses Java Servlet to handle requests from the client and response to the client after logic processing by the system application. The HTTP server is provided by Apache Tomcat.
- 3. Upon the user determining the algorithm and settings, system web server will communicate with one of the remote sequence similarity servers, NCBI or EMBL-EBI via SOAP messages. The similarity search results are retrieved using HTTP response. If the user wishes to save the profiles or create groups and share his results, the corresponding data is stored in the database supported by MySQL database server.

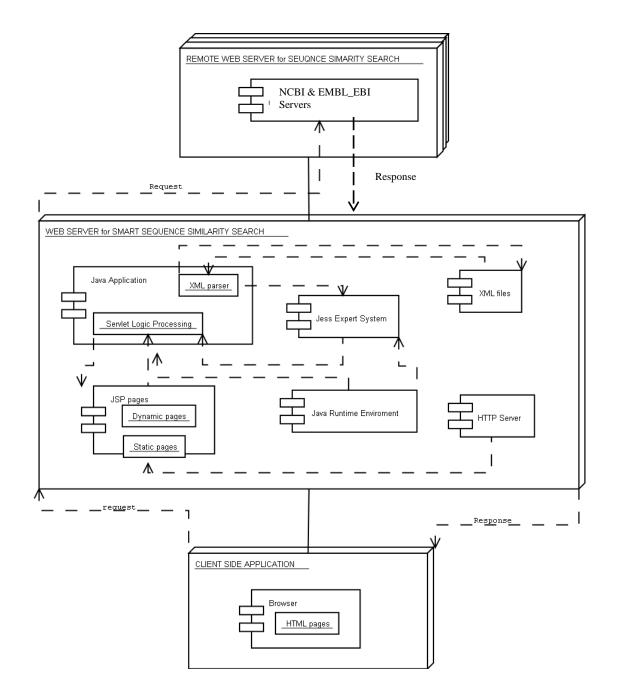


Figure 2.1. S⁴ Deployment Diagram

A user task will be conducted in the following steps:

- User initiates a HTML user interface through web browser;
- Request is transmitted to web server via HTTP protocol;
- Web server responds to the request and execute a Servlet or a Servlet compiled from a JSP page;
- If the user request requires retrieving results of the similarity searching algorithm the Servlet sends a SOAP message to the appropriate database server chosen by the expert system and retrieves the results from the server.
- If the user request requires a database action like saving a profile or sharing it with a group, the servlet connects to the database using JDBC and performs appropriate database action.
- If the user request corresponds to using the expert system, the servlet spawns and communicates with a separate thread running JESS expert system on the server; Jess expert system retrieves knowledge from XML, if necessary, and determines the information to be used by Servlet by proper reasoning.

- A custom HTML document containing information suitable response to the user request is sent back to the user via HTTP protocol;
- HTML page is displayed by user's web browser.

2.2.1.2 User Interfaces. User interfaces for the sequence similarity search tool will be designed in HTML page. The contents are generated dynamically by Servlet and presented as HTML output in response to the user's requests. The following features will be incorporated to produce a more descriptive representation of the interface:

Search Tab: The general tab lets the user enter the name for the query, a query sequence and the option to select BLAST, FASTA search using user determined parameters or S^4 defined algorithm and parameters. Depending on users selection the general tab would display suitable parameter list for sequence similarity search.

Result Tab: The result tab displays the result list retrieved from the database servers through web services to the user and allows the user to save its profile for future references.

Profile Tab: The profiles tab displays the previous profiles that have been saved and allows the user to retrieve results from the profile or delete the profiles.

S4 Tab: The S4 tab allows the user to utilize the S4 Expert System to determine suitable tools and parameters.

Group Tab. The group tab lets the user to create new groups with the already registered users to share his profiles.

2.2.1.3 Hardware Interfaces. All hardware interfaces will be provided by the operating system. This system will not implement any hardware interface.

2.2.1.4 Software Interfaces. Software interfaces are provided in Java 1.4 APIs or higher, JSP 2.0 APIs and JESS 6.1 APIs or higher. In addition, user needs a Java Script compatible web browser, (Netscape 4.0 or higher, Internet Explorer 4.0 or higher). Web server needs to implement Java Servlet API and JSP API, XML API, and provide HTTP service.

2.2.1.5 Communications Interfaces. The communication interface uses HTTP for general information. Communication between threads uses Java piped input and output stream.

2.2.1.6 Memory Constraints. There is no specific memory requirement for client computer. Although there is no explicit memory requirement for Web server, enough memory is required to guarantee acceptable service speed because of the large size memory usage of Jess expert system. 128 Mega bytes or higher are recommended.

2.2.1.7 Operations. User shall access the system through the World Wide Web. The session can be expired if the user is inactive for a period of time, and subsequently accessing any pages might be redirected to the initial page.

2.2.3 Product Functions

Figure 2.2 shows Use Case diagram that graphically depicts users and principal functions of this system. The functions are further described below. and the actors in the diagram are described in section 2.3.

• Sequence Similarity Using user determined Settings

Users will be asked to input a sequence initially, and choose appropriate algorithm and parameters and they can either access the NCBI or EMBL-EBI sequence database server using the default parameters.

• Sequence Similarity Search Using S⁴ Expert System

Users will be asked to input a sequence and the S⁴ expert system decides the optimal algorithm and its parameters for their sequence similarity search.

• View the Results of Similarity Search

Users can view the similarity search results.

• Save the Profile

All users can save the profiles of his result if needed for future references.

• Manage Profiles

The users can view or delete his profiles.

• Create and Manage groups

The users can create and manage groups to share the saved profiles.

- Sequence Similarity Search using saved profiles
 The users can retrieve results of their previous searches from their saved profiles.
- Extend the Decision Tree

The experts can extend the decision tree based on their knowledge of parameter values if they find it to be appropriate.

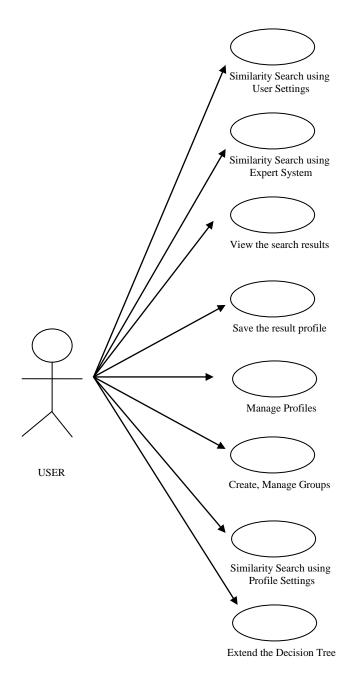


Figure 2.2. S⁴ Use Case Diagram

 $\underline{2.2.3.1 \text{ User Characteristics}}. \text{ Users of the system are}$ molecular biologists are molecular biology students who

would like to do sequence similarity search. All the users are assumed to know how to use web browser and speak English. They should also be able to follow the manual written in plain English.

2.2.3.2 Assumptions and Dependencies. These

requirements assume there are no applicable hardware limitations. It is also assumed that system administration and maintenance issues will be dealt within the host system.

2.3 Specific Requirements

This section contains the software requirements to a level of sophistication that would enable designers to design the S⁴ in conformance with the requirements of this Specification Requirement Specification document. This level of sophistication will also enable testers to generate tests for the system, to verify whether it meets the requirements.

2.3.1 External Interfaces

The external interfaces to the system are the remote database servers connected to S^4 , the database servers of NCBI and EMBL-EBI. These external interfaces are accessed by the web services offered by them. Web Services is an

integration technology. To ensure software from various sources work well together, this technology is built on open standards such as Simple Object Access Protocol, a messaging protocol for transporting information; Web Services Description Language, a standard method of describing Web Services and their capabilities. For the transport layer itself, Web Services utilize most of the commonly available network protocols, especially Hypertext Transfer Protocol.

2.2.3.1 NCBI **QBLAST**. The URLAPI is a standardized application program interface (API) for accessing the NCBI **QBLAST** system. It uses direct HTTP-encoded requests to NCBI web server. Any HTTP browser or application capable to make HTTP requests can be utilized to use URLAPI.

2.2.3.2 EMBL-EBI Web Service. The EBI provides Web Services for sequence similarity tools (Fasta, WUBlast, NCBIBlast, MPsrch and ScanPS); protein analysis (InterProScan); multiple alignment (ClustalW and Tcoffee); and the European Molecular Biology Open Source Software Suite (EMBOSS). These are Web Services servers that provide the same or even more advanced functionality than the traditional browser-based services found at

http://www.ebi.ac.uk/services. These services are implemented on a Perl-based, SOAP server and are tightly integrated with EBI hardware and middleware infrastructure. All web services have been developed using a common framework, and offer a similar interface to the user.

2.3.2 Performance Requirements

S⁴ will support approximately all researchers in CSUSB to use simultaneously. The response time to view any page should be less than ten seconds. The response time for seeing any result after submitting an input usually should not exceed twice the length than viewing a page. 2.3.3 Software System Attributes

2.3.3.1 Reliability. All contents and logs shall be generated dynamically and automatically so no human interference is needed. The sever shall be up twenty-four hours a day and seven days a week, with exception that periodical system maintenance needs to be conducted depending on the reliability of the web sever. The system should handle network packet loss smoothly. The system should not save inconsistent data or incomplete data into the system.

2.3.3.2 Security. The web-server used to execute the S⁴ is open to public. No security issue is considered in this thread.

2.3.3.3 Maintainability. The system consists of java classes, JESS expert system and JSP pages. They will be put under different directories with hierarchy. Other files including java source code and documents will be put in separate directories as well. Java classes are organized using packages. This structure will aid in maintaining all modules organized and therefore maximizing maintenance facility.

2.3.3.4 Portability. The Server-Implementation of S^4 system shall be 100% portable since it will be written in Java, a proven portable language. The only determinant of how easily the S^4 is ported from on architecture to another is having the latest version of the Java Virtual Machine and MySQL server installed on the web-server machine. The Client portion of the S^4 will also be 100% portable since the system will be in presented using dynamic HTML pages and style sheet, which is supported by most up-to-date web browsers.

CHAPTER 3

WEB SERVICES

3.1 Web Services: Introduction

A Web Service is programmable application logic accessible using standard Internet protocols. Web Services combine the best aspects of component-based development and the Web. Like components, Web Services represent black-box functionality that can be reused without worrying about how the service is implemented. Unlike current component technologies, Web Services are not accessed via object-model-specific protocols, such as DCOM, RMI, or IIOP. Instead, Web Services are accessed via ubiquitous Web protocols (ex: HTTP) and data formats (ex: XML). The advantages of using web services can be listed as follows

• First, web services are reusable software components. Web services continue the long ascension of objectoriented design in software development. Rather than requiring programmers to write one start-to-finish set of instructions after another, the component-based model allows developers to reuse the building blocks of

code created by others to assemble and extend them in new ways.

- Second, these software components are *loosely coupled*. Traditional application design depends upon a tight interconnection of all subsidiary elements. The complexity of these connections requires that developers thoroughly understand and have control over both ends of the connection; moreover, once established, it is exceedingly difficult to extract one element and replace it with another. Loosely coupled systems, on the other hand, require a much simpler level of coordination and allow for more flexible reconfiguration.
- Third, web services semantically encapsulate discrete functionality. A web service is a self-contained "applet" that performs a single task. The component describes its own inputs and outputs in a way that other software can determine what it does, how to invoke its functionality, and what result to expect in return.
- Fourth, web services can be *accessed programmatically*. Unlike web sites and desktop applications, web services

are not designed for direct human interaction, and they do not have a graphical user interface. Rather, web services operate at the code level; they are called by and exchange data with other software. Web services certainly will be incorporated into software designed for human interaction, however.

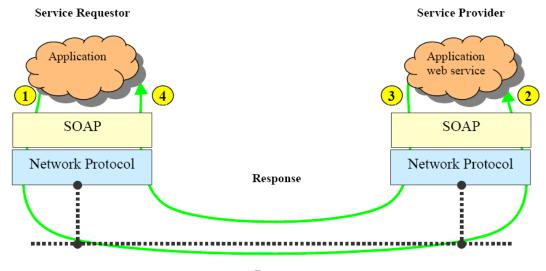
• Finally, web services are *distributed over the Internet*. Web services make use of existing, ubiquitous transport protocols like HTTP. By piggybacking on the same, well-understood transport as web content, web services leverage existing infrastructure and can comply with current corporate firewall policies.

2.2 Web Services: Behind the Scene

The basic requirements for a network node to play the role of web service requestor or provider are the ability to build, parse a SOAP message, or both, and the ability to communicate over a network (receive, send messages, or both). SOAP is a simple and lightweight XML-based mechanism for exchanging structured data between network applications. SOAP consists of three parts: an envelope that defines a framework for describing what is in a message, a set of encoding rules for expressing instances

of application-defined data types, and a convention for representing remote procedure calls (RPCs) and responses. SOAP can be used in combination with or re-enveloped by a variety of network protocols such as HTTP, SMTP, FTP, RMI over IIOP or MQ.

Typically, a SOAP server running in a Web application server performs these functions. Alternatively, a programming language-specific runtime library can be used that encapsulates these functions within an API. Application integration with SOAP can be achieved by using four basic steps (See Fig 2.1):



Request (service invocation)

Figure 3.1. Web Service: Behind the scene

1. In Figure 3.1, at (1) a service requestor's application creates a SOAP message. This SOAP message is the request that invokes the Web service operation provided by the service provider. The XML document in the body of the message can be a SOAP RPC request or a document-centric message as indicated in the service description. The service requestor presents this message together with the network address of the service provider to the SOAP infrastructure (for example, a SOAP client runtime). The SOAP client runtime interacts with an underlying network protocol (for example HTTP) to send the SOAP message out over the network.

2. At (2) the network infrastructure delivers the message to the service provider's SOAP runtime (for example a SOAP server). The SOAP server routes the request message to the service provider's Web service. The SOAP runtime is responsible for converting the XML message into programming language-specific objects if required by the application. This conversion is governed by the encoding schemes found within the message.

3. The Web service is responsible for processing the request message and formulating a response. The response

is also a SOAP message. At (3) the response SOAP message is presented to the SOAP runtime with the service requestor as the destination. In the case of synchronous request/response over HTTP, the underlying request/response nature of the networking protocol is used to implement the request/response nature of the messaging. The SOAP runtime sends the SOAP message response to the service requestor over the network.

4. At (4) the response message is received by the networking infrastructure on the service requestor's node. The message is routed through the SOAP infrastructure; potentially converting the XML message into objects in a target programming language. The response message is then presented to the application.

While it is important to understand this foundation, most Web service developers will not have to deal with this infrastructure directly. Most Web Services will use optimized programming language-specific bindings generated from WSDL. WSDL contains sufficient information to describe to the service requestor how to invoke and interact with the Web service. To deploy web services and host the web services it is necessary to have a central

organization for registering, finding and using Web Services UDDI provides a mechanism for holding descriptions of Web Services.

3.3 EBI WEB SERVICE

The EBI web services aims to provide programmatic access to the various databases and retrieval and analysis services EBI provides. The EBI currently provides Web Services for sequence similarity tools (Fasta, WUBlast, NCBIBlast, MPsrch and ScanPS); protein analysis (InterProScan); multiple alignment (ClustalW and Tcoffee); and the European Molecular Biology Open Source Software Suite (EMBOSS). These are Web Services servers that provide the same or even more advanced functionality than the traditional browser-based services found at http://www.ebi.ac.uk/services. These services are implemented on a Perl-based, SOAP::Lite (http://www.soaplite.com) server and are tightly integrated with EBI hardware and middleware infrastructure.

All EBI web services have been developed using a common framework, and offer a similar interface to the user. They provide three basic methods: runApp,

checkStatus, and getResults. The runApp method (where App is the name of the application, i.e. runFasta, runClustalW etc) is used to submit a job to the EBI job dispatcher. This method accepts two inputs: an InputParams structure with the options to be passed to the application, and a string array with the sequences. The job can be submitted in two modes: synchronous and asynchronous. In both cases, the server returns a job identifier which can be used to retrieve the results (see Figure 3.2).

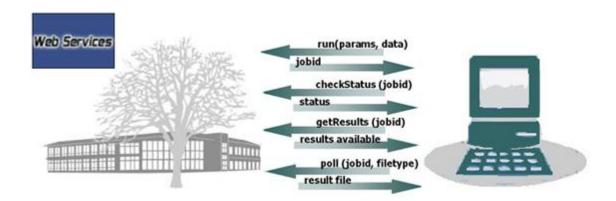


Figure 3.2. Message flow diagram-EBI web services Synchronous mode: This mode is equivalent to a user running a command on a console or terminal and waiting for it to complete. This requires the client to be constantly connected to the server. This mode is suitable for database searches that can be executed in up to 5 min (e.g. protein versus protein searches).

Asynchronous mode: In this mode, the user submits a job and receives a job identifier in return. This is the same as running a UNIX command in the background and obtaining a job id. The user can query the status (using the checkStatus method) of an asynchronous mode job and receive the following four states in response: JOB RUNNING (i.e. the job is currently being processed), JOB PENDING (i.e. the job is in a queue waiting processing), JOB NOT FOUND (i.e. the job id is no longer available; job results are deleted after 24 h) and JOB FAILED (i.e. the job failed or no results where found). DONE is returned when the job has finished, and the results can then be retrieved. Once the job has been completed, the user can retrieve a list of the produced results using the getResults method. This generates a list of results identifiers and the type of file (text, image, etc). The method poll is then used to retrieve the desired result.

2.4 NCBI QBl_Ast

The NCBI Web service is a web program that enables developers to access Entrez Utilities via the Simple Object Access Protocol (SOAP). Programmers may write software applications that access the E-Utilities using any SOAP development tool. However the project requirements did not extend beyond using URLAPI of the NCBI **QBLAST** and hence did not use the web services provided by NCBI. The URLAPI is a standardized application program interface for accessing the NCBI

QBLAST system. It uses direct HTTP-encoded requests to NCBI web server. These encoded requests should be directed to the NCBI cgi-bin program:

"http://www.ncbi.nlm.nih.gov/blast/Blast.cgi". Any HTTP browser or application capable to make HTTP requests can be utilized to use URLAPI.

Searching the NCBI **QBlAst** consists of two major steps. The first step is called ''Put'', and it puts the query sequence with the appropriate search parameters into the **QBlAst** system. The second step is called ''Get'' and it formats the results with specified format parameters.

The following is an example how can this be done by using URLAPI: Let's say we want to perform a nucleotide

search of query with gi=555 against the 'nr' database. In addition we need to enable low-complexity filtering, set the expect value = 10, request HTML format of the output, use NCBI GI numbers in the output page, and show only the first 10 hits. In the URLAPI the first step will look like:

"http://www.ncbi.nlm.nih.gov/blast/Blast.cgi?QUERY=555 &DATABASE=nr&HITLIST_SIZE=10&FILTER=L &EXPECT=10&FORMAT_TYPE=HTML&PROGRAM=blastn&CLIENT=web &SERVICE=plain&NCBI_GI=on&PAGE=Nucleotides &CMD=Put"

In the url-encoded format the '?' means the start of a list of parameters, which is followed by a list of namepairs separated with '&'. Note, that we set ''CMD=Put'' which means that we want to put this new search into QBl_Ast . It is also possible to specify a query sequence

in FASTA format like ''QUERY=acgtacgt''.

The output of the 'Put' command will be a valid HTML page, the contents of which may be ignored except the following important section:

```
<!--QBlastInfoBegin

RID = 954517067-8610-1647

RTOE = 207

QBlastInfoEnd

-->
```

This portion of the output is special and contains the Request Identifier (RID) and the estimated Request Time of

Execution in seconds (RTOE) for the search. The RID is different for every search, and is a mandatory parameter for the next step which is formatting the BLAST results.

The simplest way to get results for a given RID using the default format parameter is to use the following URL:

"http://www.ncbi.nlm.nih.gov/blast/Blast.cgi?

RID=954517013-7639-11119&CMD=Get"

If the BLAST search is not yet complete, this will produce output in the following format with Status equal to "WAITING":

<!--QBlastInfoBegin Status=WAITING OBlastInfoEnd

-->

If the results are completed, the output will show the formatted results with status information like the following, with Status=READY:

<!--QBlastInfoBegin Status=READY QBlastInfoEnd --> ... <formated output here>

If search result has the Status of WAITING, it is advisable to wait for few seconds before trying to get results again.

CHAPTER FOUR

DESIGN OF S⁴ SYSTEM

4.1 System Design

The S^4 system is a web based system and utilizes the web services offered by NCBI and EBI servers.

4.1.1 System Overview

S⁴ system is intended to integrate the sequence similarity search tool available at NCBI and EMBL-EBI servers. It is implemented using WSFasta web service offered by the EBI server and NCBI QBl_Ast service offered by NCBI server. S4 system is an online application and can be accessed from any part of the world through the internet. The system design follows the MVC design pattern for web applications.

The goal of the MVC design pattern is to separate the application object (model) from the way it is represented to the user (view) from the way in which the user controls it (controller). The model object knows about all the data that need to be displayed. It also knows about all the operations that can be applied to transform that object. However, it knows nothing whatever about the GUI, the manner in which the data are to be displayed, nor the GUI

actions that are used to manipulate the data. The data are accessed and manipulated through methods that are independent of the GUI. The view object refers to the model. It uses the query methods of the model to obtain data from the model and then displays the information. The controller object knows about the physical means by which users manipulate data within the model. In a GUI for example, the controller object would receive mouse clicks or keyboard input which it would translate into the manipulator method which the model understands.

The view component of the S⁴ is presented by JSP pages that are generated dynamically based on the Http request/response object. The controller component comprises of S4SearchController, S4ResultController, S4ProfileController, S4ExpertController and S4GroupController to manipulate the data presented to the model. The model component by itself consists of three separate models since they are independent in function. They are NCBI **QBIAst** invoke model, Fasta Web Service invoke model and the local S⁴ database (See Fig 3.1). The detailed functionalities of each component are explained in the following sections.

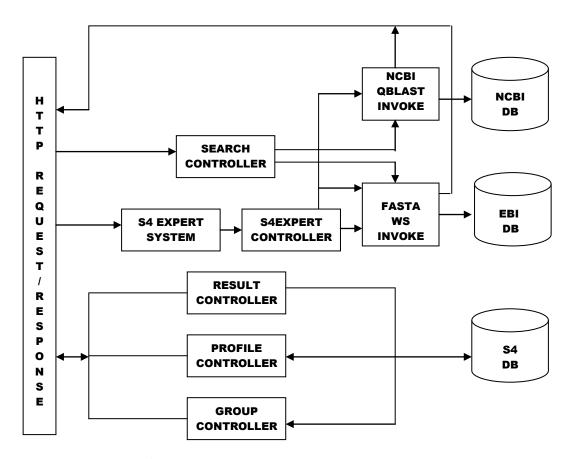


Figure 4.1. S⁴ System Design

4.1.2 The Controller

The controller component probes the HTTP request/response object sent by the view component and invokes appropriate methods on the model. The S4SearchController and S4Expertcontroller invokes methods on the NCBI QBLAST invoke model and Fasta web service invoke model. The S4ProfileController, S4GroupController and S4ResultController are responsible for database operations on S4 database.

4.1.3 The NCBI *QBlAst* Invoke Model

The NCBI **QBLAST** invoke component is responsible for accepting the parameters from the corresponding controller and builds a suitable scenario (like constructing the URL, establishing connection to NCBI server and so on) to invoke the NCBI **QBLAST** service offered by NCBI server. It also receives the XML result from the NCBI **QBLAST** system, formats them appropriately and sends it to the corresponding view component.

4.1.4 The FASTA Web Service Invoke Model

The fasta web service invoke component receives the parameter sent by the controller and constructs parameter objects to be sent to the EBI server. It invokes the WSFasta web service using suitable functions described in the WSDL of the WSFasta web service. Finally, it receives the XML result, processes it to acceptable format and forwards it to the corresponding view component.

4.1.5 The Database

The S^4 database is used to store persistent data. The S^4 system allows the user to save the profiles of their

search and hence the user can maintain a history of their searches. It also allows the user to create groups to share his searches with other interested researchers. To maintain this information the following database tables are created.

- S4USER: Stores information about username and password
- S4Profile: stores information about profiles created by the user.
- S4Blast: stores information on blast parameters chosen for saved search
- S4Fasta: stores information on fasta parameters chosen for saved search
- S4Group: stores information on groups created by the user
- S4GroupMembers: stores information on the group members for every group
- S4ShareProfile:stores information on profiles that are shared by corresponding group members
 The attributes and constraints of every table are

described in detail in Appendix A.

4.2 System Architecture

4.2.1 Overview

The web based S⁴ system is designed around Java servlets, JSP and a home-grown persistence layer. The servlets and JSP pages help separate presentation from content and bring the *Write Once*, *Run Anywhere* paradigm to web applications. The embedded Java code (scriptlets) in sections of HTML documents can result in complex applications that are not efficient, and difficult to reuse, enhance, and maintain. Hence Java Servlet technology and JavaServer Pages are used to build quality, reusable, and easily maintainable web applications.

4.2.1.1 Overview of Servlet. Similar to Common Gateway Interface (CGI) scripts, servlets support a request and response programming model. When a client sends a request to the server, the server sends the request to the servlet. The servlet then constructs a response that the server sends back to the client. Unlike CGI scripts, however, servlets run within the same process as the HTTP server. When a client request is made, the service method is called and passed a request and response object. The servlet first determines whether the request is a GET or POST operation. It then calls one of the following methods: doGet or doPost. The doGet method is

called if the request is GET, and doPost is called if the request is POST. Both doGet and doPost take request (HttpServletRequest) and response (HttpServletResponse).

In the simplest terms, servlets are Java classes that can generate dynamic HTML content using print statements. What is important to note about servlets, however, is that they run in a container, and the APIs provide session and object life-cycle management. Consequently, when we use servlets, we gain all the benefits from the Java platform, which include the sandbox (security), database access API via JDBC, and cross-platform portability of servlets.

<u>4.2.1.2 JavaServer Pages (JSP)</u>. The JSP technology, which abstracts servlets to a higher level--is an open, freely available specification developed by Sun Microsystems as an alternative to Microsoft's Active Server Pages (ASP) technology, and a key component of the Java 2 Enterprise Edition (J2EE) specification. Many of the commercially available application servers (such as BEA WebLogic, IBM WebSphere, Live JRun, Orion, and so on) support JSP technology.

A JSP page is basically a web page with traditional HTML and bits of Java code. The file extension of a JSP

page is .jsp rather than .html or .htm, which tells the server that this page requires special handling that will be accomplished by a server extension or a plug-in. When a JSP page is called, it will be compiled (by the JSP engine) into a Java servlet. At this point the servlet is handled by the servlet engine, just like any other servlet. The servlet engine then loads the servlet class (using a class loader) and executes it to create dynamic HTML to be sent to the browser, as shown in Figure 3.2. The servlet creates any necessary object, and writes any object as a string to an output stream to the browser.

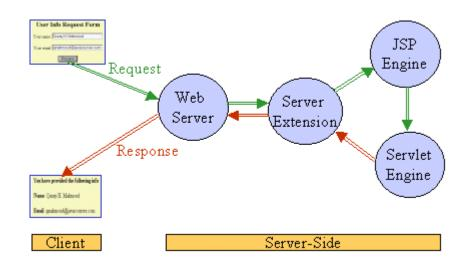


Figure 4.2. Request/Response Flow-JSP page

The next time the page is requested, the JSP engine executes the already-loaded servlet unless the JSP page has changed, in which case it is automatically recompiled into a servlet and executed.

4.2.2 Package csusb.s4

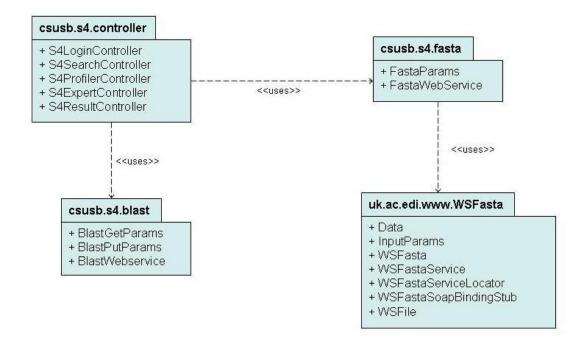


Figure 4.2. csusb.s4 Package Diagram

The system architecture of S⁴ system consists of three sub-packages under the package csusb.s4. The four sub-packages are csusb.s4.controller, responsible for manipulating the data presented to the WSFasta web service or NCBI **QBlast**model component, csusb.s4.blast which is the business logic for accessing the NCBI **QBlast** system and the csusb.s4.fasta, the business logic for accessing

the WSFasta web service offered by EBI server which is explained in detail in section 3.2.3.3.

4.2.3 Sub-Package: csusb.s4.controller

The csusb.s4.controller consists of five independent controllers S4SearchController, S4ProfileController, S4ResultController, S4ExpertController and S4GroupController.

3	S4ResultController	1
void doPost (Https FastaParams initia	er () servletRequest request, HttpServletResponse response) ServletRequest request, HttpServletResponse response) ilizeFastaParams (HttpServletRequest request) itializeBlastParams (HttpServletRequest request)	-
-	S4MainControllerServlet	
void doPost (Http: BlastGetParams in BlastPutParams in	Servlet () iervletRequest request, HttpServletResponse response) ServletRequest request, HttpServletResponse response) nitializeBlastGetParams (HttpServletRequest request, HttpServletRespon itializeBlastPutParams (HttpServletRequest request, HttpServletRespon nizeFastaParamaters (HttpServletRequest request, HttpServletRespon	nse response)
-	S4ProfileController	
void doPost (Http: BlastGetParams in BlastPutParams in	servletRequest request, HttpServletResponse response) ServletRequest request, HttpServletResponse response) htializeBlastGetParams (ResultSet rs) htializeBlastPutParams (ResultSet rs) hizeFastaParamaters (ResultSet rs)	
	S4LoginController	

Figure 4.3. csusb.s4.controller Sub-Package Diagram

S4SearchController: responsible for accepting the search parameters from search.jsp view. It instantiates the objects for the model component and sets the values of its attributes and routes it to the NCBI $QBl_{A}st$ invoke model or Fasta web service invoke model.

S4ResultController: responsible for communicating with the Results.jsp view and saving the profiles if requested by the user to persistent storage.

S4ExpertController: responsible for receiving the decisions made by the S4Expert system, processing it suitably and sending it to the NCBI QBl_Ast invoke model or Fasta web service invoke model.

S4ProfileController: responsible for deleting the profiles chosen by the user and also responsible for retrieving the parameter values from the saved profiles in S4 database and forwarding it to the appropriate model component.

S4GroupController: responsible for persitent data operations to create/manage groups, its members and to share profiles.

4.2.3 Sub-Package: csusb.s4.blast

BlastPutParams	BlastWebService
String AUTO_FORMAT	BlastGetParams blastgetparams
String COMPOSITION_BASED_STATISTICS	 BlastPutParams blastputparams
String DATABASE String DB GENETIC CODE	String NCBIURL
String ENDPOINTS	+ BlastWebService (BlastPutParams blastputparams, BlastGetParams blastgetparams)
String ENTREZ QUERY	 basivebservice (baserur-arans baseuparans, biasidebrarans biasideparans) + String getNCBIResult ()
String EXPECT	+ void run ()
String FILTER	+ String getResult (String getURLstring)
String GAPCOSTS	 boolean checkStatus (String statusURL)
String GENETIC_CODE String HITLIST_SIZE	String getRID (String givenURL)
String I_THRESH	String getInputSequence (String filename)
String LAYOUT	
String LCASE_MASK	
String MATRIX_NAME	
String NUCL_PENALTY String NUCL_REWARD	
String NUCL_REWARD String OTHER_ADVANCED	
String PERC IDENT	
String PHI_PATTERN	
String PROGRAM	1
String QUERY	V
String QUERY_BELIEVE_DEFLINE	BlastGetParams
String QUERY_FROM String QUERY_TO	String ALIGNMENTS
String SEARCHSP_EFF	String ALIGNMENT VIEW
String SERVICE	String DESCRIPTIONS
String THRESHOLD	String ENTREZ_LINKS_NEW_WINDOW
String UNGAPPED_ALIGNMENT	String EXPECT_LOW String EXPECT_HIGH
String WORD_SIZE	String FORMAT_ENTREZ_QUERY
During and (D) During ()	String FORMAT_OBJECT
String getURLString () String update (int id)	String FORMAT_TYPE
String getAUTO_FORMAT ()	String NCBI_GI
void setAUTO_FORMAT (String auto_format)	String RID
String getCOMPOSITION_BASED_STATISTICS ()	String RESULTS_FILE String SERVICE
void setCOM_BASED_STAT (String comp_based_stat)	String SHOW OVERVIEW
String getDATABASE ()	alligation_overview
void setDATABASE (String database) String getDB_GENETIC_CODE ()	+ String getURLString ()
vaid setDB GENETIC CODE (String db genetic code)	+ String getCheckStatusURLString ()
String getENDPOINTS ()	+ String getALIGNMENT_VIEW ()
void setENDPOINTS (String endpoints)	+ void setALIGNMENT_VIEW (String alignment_view)
String getENTREZ_QUERY ()	+ String getALIGNMENTS () + vaid setALIGNMENTS (String alignments)
void setENTREZ_QUERY (String entrez_query) String getEXPECT ()	+ String get/DESCRIPTIONS ()
vaid setEXPECT ()	+ void setDESCRIPTIONS (String descriptions)
String getFILTER ()	+ String getENTREZ_LINKS_NEW_WINDOW ()
void setFILTER (String filter)	+ void setENTREZ_LINKS_NEW_WINDOW (String entrez_links_new_window)
String getGAPCOSTS ()	+ String getEXPECT_HIGH ()
void setGAPCOSTS (String gapcosts)	+ vaid setEXPECT_HIGH (String expect_high) + String getEXPECT_LOW ()
String getGENETIC_CODE () void setGENETIC_CODE (String genetic_code)	+ saving getEXPECT_LOW () + void setEXPECT_LOW (String expect_low)
String getHITLIST_SIZE ()	+ String getFORMAT_ENTREZ_QUERY()
void setHITLIST_SIZE (String hitlist_size)	+ void setFORMAT_ENTREZ_QUERY (String format_entrez_query)
String getl_THRESH ()	+ String getFORMAT_OBJECT ()
void setI_THRESH (String i_thresh)	+ void setFORMAT_OBJECT (String format_object)
String getLAYOUT ()	+ String gatFORMAT_TYPE () + void setFORMAT_TYPE (String format_type)
void setLAYOUT (String layout) String getLCASE_MASK ()	+ String getNCBI_GI()
void setLCASE_MASK (String Icase_mask)	+ void setNCBI_GI (String ncbi_gi)
String getMATRIX_NAME ()	+ String getRESULTS_FILE ()
void setMATRIX_NAME (String matrix_name)	+ void setRESULTS_FILE (String results_file)
String getNUCL_PENALTY ()	+ String getRID () + vaid setRID (String rid)
void setNUCL_PENALTY (String nucl_penalty) String getNUCL_REWARD ()	+ vaid setRID (String rid) + String getSERVICE ()
void setNUCL_REWARD ()	+ string gesservice () + vaid setSERVICE (String service)
String getOTHER_ADVANCED ()	+ String getSHOW_OVERVIEW ()
void setOTHER_ADVANCED (String other_advanced)	+ vaid setSHOW_OVERVIEW (String shaw_averview)
String getPERC_IDENT ()	Construction of the state of th
vaid setPERC_IDENT (String perc_ident)	
String getPHI_PATTERN () void setPHI_PATTERN (String phi_pattern)	det -
String getPROGRAM ()	
void setPROGRAM (String program)	
String getQUERY ()	
vaid setQUERY (String query)	
String getQUERY_BELIEVE_DEFLINE ()	
void setQUERY_BELIEVE_DEFLINE (String query_believe_define) String getQUERY_FROM ()	
vaid setQUERY_FROM () vaid setQUERY_FROM (String query_from)	
String getQUERY TO ()	
vaid setQUERY_TO (String query_ta)	
String getSEARCHSP_EFF ()	
void setSEARCHSP_EFF (String searchsp_eff)	
String getSERVICE ()	
void setSERVICE (String service)	
String getTHRESHOLD () vaid setTHRESHOLD (String threshold)	
String getUNGAPPED_ALIGNMENT ()	
void setUNGAPPED_ALIGNMENT (String ungapped_alignment)	
String getWORD_SIZE ()	
String get/VORD_SIZE () vaid set/VORD_SIZE (String word_size)	

Figure 4.4. csusb.s4.blast Sub-Package Diagram

This sub-package consists of three classes: BlastPutParams, BlastGetParams and BlastWebService and constitutes the NCBI *OBLASt* invoke model of the system. The functionalities of each class is as follows

BlastPutParams: It consists of all parameters specified by the NCBI QBl_Ast system for the put command and get and set functions for all the parameters.

BlastGetParams: It consists of list of parameters specified by the NCBI **QBlAst** system for the get command and get and set methods for all the parameters.

BlastWebService: It is responsible for connecting to the NCBI server to access the NCBI *QBlast* system. It retrieves the result of the query and sends it to the appropriate view component.

4.2.4 Sub-Package: csusb.s4.fasta

This sub-package that constitute the Fasta Web Service invoke model consists of two classes FastaParams and FastaWebService. Fastaparams class consists of all the required search parameters for fasta algorithm and get and set methods to initialize and retrieve their values.



Figure 4.4. csusb.s4.fasta Sub-Package Diagram

FastaWebService class consists of methods that invoke the fasta web service offered by the EBI server.

The csusb.s4 also consists of a sub-package uk.ac.ebi.www.WSFasta which is generated by the Apache Axis 1.1 toolkit. Axis is essentially a *SOAP engine* -- a framework for constructing SOAP processors such as clients, servers, gateways, etc. Apart from this, it also provides an extensive support for the Web Service Description Language (WSDL) and WSDL2Java emitter tooling that generates Java classes from WSDL.

The Axis WSDL2Java tool is found in "org.apache.axis.wsdl.WSDL2Java" of the axis installation directory. The basic invocation form looks like this: **% java org.apache.axis.wsdl.WSDL2Java (WSDL-file-URL)** The WSDL-File-URL for WSFasta web service is URL: "http://www.ebi.ac.uk/Tools/webservices/wsdl/WSFasta.w sdl".The above invocation will generate only those bindings necessary for the client. Axis follows the JAX-RPC specification when generating Java client bindings from WSDL. The generated files will reside in the directory specified by the WSDL and namespaces map to Java packages. The generated classes are listed in table 3.1.

Table 4.1 Axis Generated Java Classes

WSDL clause	Java class(es) generated
For each entry in the	A java class
type section	
	A holder if this type is used as an
	inout/out parameter
For each portType	A java interface
For each binding	A stub class
For each service	A service interface
	A service implementation (the
	locator)

WSFasta Soap Binding Stub		A	Java Interface	0
			WSFasta	
Vector cached Ser Classes Vector cached Ser Q Names		-		
Vector cached SerFactories		and the second state	1992 - 200 Hard All 20	
Vector cachedDeserFactories			utParams params, Data [] content)	
org.apache.axis.description.OperationDesc operations		+ String check Status (+ byte] poll (String jol		
		+ WSFile] getResults	(String jobid)	
		+ String polljob (String	jobid, String outformat)	
+ WSFasta Soap Binding Stub () + WSFasta Soap Binding Stub (URL endpoint URL, javax.xml.rpc.)		+ byte] doFasta (Inpu	tParams params, byte [] content)	
 WSFastaSoapBindingStub (orke endpoint orke, javax.smi.pc.) WSFastaSoapBindingStub (javax.sml.pc.Service service) 	service service)	2002		
void init Operation Desc1 ()				
f org.apache.axis.client.Call createCall ()		2	33	
+ byte]] poll (String jobid, String type) + String runFasta (InputParams params, Data]] content)				
String check Status (String jobid)				
+ WSFile[] get Results (String jobid)				
 String polljob (String jobid, String outformat) 				
+ byte[] doFasta (InputParams params, byte[] content)				
			Input Params	5
			- String program	
			- String database	
Data			- String moltype	
String type			 Boolean histogram Boolean nucleotide 	
String content			- Boolean topstrand	
Objectequals Calc			- Boolean bottomstrand	
booleanhashCodeCalc			- Integer gapopen	
org.apache.axis.description.TypeDesc typeDesc			- Integer gapext	
+ Data ()			 Integer scores Integer alignments 	
⊢ Data () ⊢ Data (String type, String content)			- Integer ktup	
+ String getType ()			- String matrix	
+ void setType (String type)			- Float eupper	
+ String get Content () + void set Content (String content)			- Float elower - String dbrange	
+ void set content (string content) + boolean equals (Object obj)			- String segrange	
rint hashCode ()			- String outformat	
org.apache.axis.description.TypeDesc getTypeDesc ()			- Boolean async	
+ org.apache.axis.encoding.Serializer get Serializer (String mechT	/pe, Class javaType, QName	e xmlType)	- String email	
+ org.apache.axis.encoding.Deserializer getDeserializer (String m	echtype, class Javatype, Q	ivane_xmriype)	 Objectequals Calc booleanhash Code Calc 	
			- org.apache.axis.description.Type	Desc typeDesc
				10.9. 38
			+ Input Params () + Input Params (String program, Str	ring database. String g
WSFile			+ String getProgram ()	nng database, string n
			+ void setProgram (String program)	
- String type - String ext			+ String getDatabase ()	11. 11.11
• Objectequals Calc			+ void setDatabase (String databas + String getWoltype ()	e)
• booleanhashCode Calc			+ void setMoltype (String moltype)	
org.apache.axis.description.TypeDesc typeDesc			+ Boolean get Histogram ()	
			+ void setHistogram (Boolean histo	gram)
Contraction of the second s			+ Boolean getNucleotide () + void setNucleotide (Boolean nucle	natida)
⊧ WSFile () ⊧ WSFile (String type, String ext)			+ Boolean getTopstrand ()	eoude)
+ String getType ()			+ void setTopstrand (Boolean topstr	rand)
+ void setType (String type)			+ Boolean getBottomstrand ()	
+ String getExt ()			+ void set Bottomstrand (Boolean bo	ottomstrand)
+ void setExt (String ext) + boolean equals (Object obj)			+ Integer getGapopen () + void setGapopen (Integer gapope	n)
+ boolean equais (Object obj) + int hashCode ()			+ Integer getGapext ()	
org.apache.axis.description.TypeDesc.getTypeDesc ()		6250 12	+ void setGapext (Integer gapext)	
org.apache.axis.encoding.Serializer getSerializer (String mechT)	/pe, Class javaType, QName	e xmlType)	+ Integer get Scores ()	
org.apache.axis.encoding.Deserializer getDeserializer (String m	echrype, Class JavaType, Q	wame _xmlType)	+ void setScores (Integer scores) + Integer getAlignments ()	
			+ void setAignments (Integer alignments)	ments)
			+ Integer get Ktup ()	
			+ void set Ktup (Integer ktup) + String get Matrix ()	
			+ void setMatrix (String matrix)	
WSFasta Service Locator	🗐 🛛 Java Inter	rface	+ Float getEupper ()	
	WSFastaS		+ void setEupper (Float eupper)	
String WSFasta_address	wor dord o		+ Float getBower () + void setBower (Float elower)	
String WSFastaWSDDServiceName HashSet ports			+ String getDbrange ()	
	+ String getWSFastaAddre + WSFasta getWSFasta ()	55 ()	+ void set Dbrange (String dbrange)	
WSFastaServiceLocator ()	+ WSFasta getWSFasta (+ String get Segrange ()	
WSFasta Service Locator (org.apache.axis.Engine Configuratic	asta germon asta (t		+ void set Segrange (String segrang	e)
 WSFastaServiceLocator (String wsdlLoc, QName sName) 			+ String get Outformat () + void set Outformat (String outform	nat)
- String getWSFastaAddress ()	Δ		+ Boolean getAsync ()	
String getWSFastaWSDDServiceName () void setWSFastaWSDDServiceName (String name)	1		+ void setAsync (Boolean async)	
• WSFasta getWSFasta ()	1		+ String getEmail ()	
+ WSFasta getWSFasta (URL portAddress)			+ void setEmail (String email)	
void setWSFastaEndpointAddress (String address)	i		+ boolean equals (Object obj) + int hashCode ()	
			+ int hash code () + org.apache.axis.description.Type	Desc getTypeDesc ()
Remote getPort (Class serviceEndpointInterface)				
• Remote getPort (Class serviceEndpointInterface) • Remote getPort (QName portName, Class serviceEndpointInt			+ org.apache.axis.encoding.Serialize	er get Serializer (String
+ Remote getPort (Class serviceEndpointInterface) + Remote getPort (QName portName, Class serviceEndpointInt + QName getServiceName ()			+ org.apache.axis.encoding.Serializ + org.apache.axis.encoding.Deseria	er get Serializer (String
- Remote getPort (Class serviceEndpointInterface) - Remote getPort (QName portName, Class serviceEndpointInf			+ org.apache.axis.encoding.Serializ	er get Serializer (String

Figure 4.6. uk.ac.ebi.www Sub-Package Diagram

4.3 Detailed Design

This section contains the detailed design for the NCBI QBl_Ast

system invocation and WSFasta webservice invocation.

QBl_Ast System Invocation 4.3.1 NCBI

The URLAPI is a standardized application program

QBl_Ast system. It interface (API) for accessing the NCBI uses direct HTTP-encoded requests to NCBI web server. These encoded requests should be directed to the NCBI cgibin program: http://www.ncbi.nlm.nih.gov/blast/Blast.cgi A few of the highlighted features and advantages of using HTTP requests for the service are:

- no program should be downloaded from NCBI ftp site to use NCBI BLAST service,
- easy to keep backward compatibility of API,
- no need to transfer sequences from NCBI to local machines,

 QBl_Ast The NCBI system is invoked using two major steps: The first step is "Put", which pushes a search

request with appropriate parameters into the system. A successful "Put" step receives a unique Request ID (RID) in return. The second step is "Get", which retrieves the result for a completed search with its assigned RID and other formatting related parameters. The psuedocode described in Listing 3.1 discusses how these two steps are

 $QBl_{A}st$ manipulated to receive result from the NCBI system.

```
Function BlastWebService (String BlastputURL,
                         String BlastgetURL)
//BlastputURL: is the parameter list for put
command
//BlastgetURl: is the parameter list for get
command
//Sends the put command to NCBI Server
putURL=Convert BlastputURL to URL object
Open URLConnection
Get Blast Result as Inputstream
Close Connection
//Retrieves the RID value from the result
Run through the blastresult by every line
if (line.contains("<!--QBlastInfoBegin"))</pre>
     set RID=NextLine
//Checks the status of RID
getURL=Convert BlastgetURL to URL object
Open URLConnection
Get Result as Inputstream
Run through the blastresult by every line
if (line.contains("status=WAITING")
     checkstatus again
else
     continue
11
//if Status=Ready retrieve result
Open URLConnection on getURL
Get Result as InputStream
Convert it to String
Return
```

Listing 3.1 PsuedoCode for NCBI i

invocation

4.3.2 Fasta Web Service Invocation

To perform analyses remotely without having to install software locally and requiring a local computer EBI server offers programmatic access to a selection of its services via web service. WSFasta is the web service offered for Sequence similarity searching on the EMBL-EBI molecular sequence database. To invoke this web service the three methods are specified in the WSFasta WSDL (http://www.ebi.ac.uk/ws/WSFasta.wsdl). They are getResult method, CheckStatus method and polljob method explained in chapter 3. The psuedocode below describes how the results are retrieved from the EBI server using the above methods.

```
Function FastaWebService(FastaParams)
//fastaparams is the list of all parameters for
fasta search specified in the WSDL
Instantiate the InputParams object
//Inputparams is an auto-generated class by the
WSDL2JAVA tool
Initialize the values of Inputparams from
Fastaparams object
Instantiate a data object
// data is an auto-generated class by the WSDL2JAVA
tool
Data.setContent(fastaparams.getInputSequence())
Create a Service object service
Set fasta=service.getWsFasta() Method
Set jobid= fasta.runFasta()
//Check Status of the Query
Spawn a new thread
     If checkstatus(jobid) == "Running"
       Wait on thread for 30 sec
       Checkstatus (jobid)
     Else
         Close Thread
         Call Fasta.poll(jobid, xml) and
         Retrieve result
     End
Return result
```

Listing Psuedocode for Fasta Web Service

CHAPTER FIVE

SOFTWARE QUALITY ASSURANCE

5.1 Introduction

Software quality assurance is a planned and systematic approach to the evaluation of the quality of and adherence to software product standards, processes, and procedures. Here, we only focus on using of software testing to evaluate the system.

5.2 Unit Test

Unit test is the initial step in software testing phase. It is to test the system's basic components regarding functionality, validation and compatibility. In S4 system, these basic components are independent compile unit such as a java class file or a combination of java class file and JSP pages. The report of the unit test for S4 is shown in Table 5.1. To facilitate illustration, tests are classified into categories. The test's goals as well as the files on which the test is conducted are listed. All the functions listed pass the test successfully.

Table 5.1. Report of S4 Unit Test

Category	Test objective	Source Code	Result
BLAST Remote	To return a NCBI XML	BlastWebService.java	Pass
Server Invocation	document	Blastputparams.java	
Invocation		BlastGetParams.java	
FASTA Remote	To return a Fasta	FastaWebService.java	Pass
Server	XML document	Fastaparams.java	
Invocation			
Login	The user should be	Login.jsp	Pass
Function	able to login for a	S4LoginController.ja	
	valid username		
	password	va	
Login	The user should be	Login.jsp	Pass
Function	given a message for	S4LoginController.ja	
	invalid username or		
	password while	va	
	logging		
Login	A new user should be	Login.jsp	Pass
Function	able to login with a	S4LoginController.ja	
	new username and		
	password	va	
Search	The user should be	Search.jsp	Pass
Function	displayed BLAST		
	parameters on		
	selecting BLAST		
	SEARCH		
Search	The user should be	Search.jsp	Pass
Function	displayed Fasta		
	parameters on		
	selecting BLAST		
	SEARCH		
Result	The user should be	Result.jsp	Pass
Function	able to view BLAST		
	search parameters		
Function	displayed Fasta parameters on selecting BLAST SEARCH The user should be able to view BLAST		

Result	The user should be	Result.jsp	Pass
Function	able to view Fasta		
	search parameters		
S4 Expert	The user should be	S4.jar	Pass
System	able excess expert		
Compatibility	system		
S4 Expert	The user should be	S4.jar	Pass
System	able extend decision		
Compatibility	tree		
Profile	The user should be	Profile.jsp	Pass
Function	able to view list of		
	profiles		
Profile	The user should be	Profile.jsp	Pass
Function	able to view details		
	of every profile		
Group	The user should able	Group.jsp	Pass
Function	to create new group	S4GroupController.ja	
		va	
Group	The user should able	Group.jsp	Pass
Function	to create new users	S4GroupController.ja	
	for a group		
		va	
Group	The user should able	Group.jsp	Pass
Function	to view his group	S4GroupController.ja	
	members		
		va	
Group	The user should able	Group.jsp	Pass
Function	to share his	S4GroupController.ja	
	profiles with other		
	group members.	va	
	group memorio.		

5.3 Integration Test

Most of the functionalities in the system are provided by integrating some of the individual components. The related-function components are integrated at different levels and tested for compatibility. The test report is shown in Table 5.2. The integrated components with the tested functions are listed. All the integration tests were passed as desired.

Test components	Test objective	Report
Login + Search + Result	The user should be able to login	Pass
	successfully and search using	
	BLAST Parameters and output the	
	result for the user.	
Login + Search + Result	The user should be able to login	Pass
	successfully and search using	
	Fasta Parameters and output the	
	result for the user.	
Login + Search + S4	The user should be able to login	Pass
Expert System	successfully and use S4 Expert	
	System and send the values of its	
	result to Search page	
Login + Profile +	The user should be able to login	Pass
Result	successfully and view his	
	profiles and get result for saved	
	profiles	
Login + Group	The user should be able to login	Pass
	successfully and view his group	
	page	

Table 5.2. Report of S^4 Integration Test

5.4 System Test

The whole system is created by integrating all the components to fulfill all the functionalities of S4. The system should maintain its integrity over its complete life cycle. If the system raises fatal exception, it should exit modestly.

A sample life cycle scenario is tested as below:

- 1. Login to S⁴ System
- 2. Search NCBI molecular sequence database using BLAST algorithm
- 3. View the result
- 4. Save the profile
- 5. View the profile
- 6. Share the profile to one of his group.

All the functions are tested and passed successfully, as shown in Table 5.3.

Table 5.3. Report of S4 System Test

Function	Test objective	Result
Login to S ⁴ system	Successful login for valid username and	
	password and the user should be	
	directed to Search.jsp	
Search NCBI	The NCBI BLAST Parameters were	Pass
molecular sequence	displayed on selection at search page	
database using	And the user should be directed to	

BLAST algorithm	Result.jsp	
View the result	The user parameters should be viewed on	Pass
	selecting show parameters	
Save the profile	The user should be able to save the	Pass
	profile and directed to Result.jsp	
View the profile	The user should be able to view the	Pass
	profiles and on selecting view profile	
	the details profile should be displayed	
Share the profile	The user should be displayed the list	Pass
with his group	of his groups and on selection	
	displayed the results he has shared	
	already. He should be able to share his	
	new profile with another group.	

CHAPTER SIX

SYSTEM MAINTENANCE AND USER MANUAL

6.1 Maintenance Manual

This section contains all the structures and directories of files including source code, object codes as well as documentations. It also contains instructions on how to build and reinstall the program.

6.1.1 Directory Organization

The project is compressed and imported as S4.war file. The war file consists of the following directory organization: Under the S4 directory, there are twenty six JSP pages and five subdirectories: src, WEB_INF, css, js and xml.

/doc: This directory contains documentation for the $\ensuremath{\mathsf{S}^4}$ system.

/src: This directory contains the JAVA source code The files are organized into the same subdirectories as those in /WEB INF to reflect the package hierarchy.

/WEB_INF: This directory contains necessary
executable files (class files) corresponding to the src
file. There are two subdirectories, classes and lib and a

web.xml file, which is a web application deployment descriptor.

/WEB-INF/classes: This subdirectory contains all the Java class files (and associated resources) required for S⁴ system. All the java class files are located in /WEB_INF/classes/csusb/s4/ with three subdirectories: controller, fasta, blast as it is in corresponding src directory.

/WEB-INF/lib: The WEB-INF/lib directory consists of 14 jar files and can be classified into four broad categories based on their functionality.

- 1. S4 jar files: Consists of one jar file S4.jar for and contains library classes for the S4 Expert System.
- 2. JSTL jar files: Consists of two jar files jstl.jar and Xalan.jar. jstl.jar is to use Java Standard Tag Library in JSP pages. Xalan.jar is an XSLT processor for transforming XML documents into HTML, text, or other XML document types. This jar file is required to parse the xml files in jsp pages.

3. AXIS jar files: Consists of 11 jar files: axis.jar, axis-ant.jar, commons-discovery-0.2.jar, commons-logging-1.0.4.jar, jaxrpc.jar, log4j-1.2.8.jar, saaj.jar, standard.jar, wsdl4j-1.5.1.jar, xml-apis.jar, and XercesImpl.jar. Axis is a web service tool and it is required to invoke WSFasta web service.

/WEB-INF/web.xml: Thw web.xml file contains the declarative data for all the servlets in the web application and mapping between the servlet and its URL pattern for all the servlets in the web application.

/Js: The js directory consists of all the javascript files for the dynamic content in jsp pages.

/CSS: The CSS directoy consists of Cascading Style Sheet to control the style and layout of multiple Web pages all at once.

JSP pages: There are 7 JSP pages corresponding to every tab in the web application. They are:

 Login.jsp: to let the user login and also create a new user.

- 2. Search.jsp: to let the user select his choice of search(fasta or blast) or choose the S4 expert system and to get results.
- 3. Results.jsp: to let the user view the result and save profiles
- 4. S4.jsp: To extend the S4 expert system.
- Profiles.jsp: To let the user manage his profiles.
- 6. Groups.jsp: To create/manage groups and to share his results with the group members.
- 7. Error.jsp: To display system exceptions.

6.1.2 Re-Compile the S^4 System Source Code

The source code can be re-compiled by "javac" command whenever there are changes in any of the source files. First, the class path should be specified to allow "javac" to find third-party and user-defined classes -- that is, classes that are not Java extensions or part of the Java platform. "-d" options should be specified to set the destination directory for class files. Within the destination directory, "javac" places the class file in a subdirectory under reflecting the package name, creating directories as needed. For example,

S4SearchController.java which specifies the package name as csusb.s4.controller has been edited. To re-compile it, go to the /src directory, and type the command

"javac -d ../WEB_INF S4SearchControllerServlet.java", which will compile the source file and place the S4SearchController.class into the directory /WEB INF/csusb/s4/controller.

6.1.3 Installing the S⁴ System on Tomcat Server

In order to be installed, the following software installations are required in the Web Server.

- Apache Antl.6 or higher: a Java-based build tool available for download at
- 2. http://ant.apache.org/bindownload.cgi
- 3. Apache Tomcat 5.0 or higher: an Http Server/Servlet container available at http://tomcat.apache.org/download-55.cgi
- 4. MySql 5.0 or higher: a Database Server to support data persistence, available at http://dev.mysql.com/downloads/mysql/4.0.html
- 5. J2SE Java Runtime Environment (JRE) 1.4 or higher: to run java applications, available at http://java.sun.com/j2se/1.4.2/download.html

6. Connector/J MySQL JDBC Driver Ver 3.1 or higher : is official JDBC driver for MySQL available at

http://dev.mysql.com/downloads/connector/j/5.0.html
To install S4 the following steps are executed in order.

Step 1: Locate the S4.properties file in doc\installation directory. Change the values of the following fields according to current system settings.

Db.username: specify the username for MySql server Db.password: specify the password for the username Db.driver: Specify a JDBC driver

Step 2: Locate the build.xml ant script in doc\installation directory. Change the values of MySql username and password as follows.

<property name="mysql.params" value=" -u mysqlusername -D s4 pmysqlpassword" /> <property name="database.dir" value="..\\..\\..\\database" />

Run the ant script by executing 'ant' at the command prompt. This will build the project and also will create the required MySQL tables.

Step 3: S⁴ system is finally deployed in Tomcat server by copying the S4.war file to the directory \$CATALINA_HOME/webapps/ and Restart Tomcat.

6.2 Users Manual

This section contains the user manual to guide the user to use the service properly.

6.2.1 Login Page

Pupose: to allow the user to login and enter the S4 System. This helps to identify the user and protect his privacy.

Other Accessible Page: None

Widgets:

Username Textbox: To enter Username

Password Textbox: To enter Password

Login Button: OnClick the system verifies the password for the given username, and if correct allows the user to enter the S4 System. On successful Login, the user would be directed to the S4 Search page. If the username didn't exist or in case of incorrect password, the system would eject an "invalid login" message and Login Page would be displayed again.

New User Button: OnClick the system would create a new user and new password. If the username already exists the system would throw the message 'Username Exists' in Login Page else the user will be directed to the Search Page.

6.2.2 Search Page

Purpose: to allow the user to enter his sequence similarity choice that is either BLAST or Fasta and also to allow the user to utilize the expert system to decide the search tool and its parameters.

Other Accessible Pages: Result Page, Profile Page, S4 Page, Groups Page

Widgets:

SearchType RadioButtons: The user may choose from any of the three options. If the user chose: Option "Let S4 expert system decide Database and its Parameters": The S4 Expert System Input fields are revealed. The user may enter an Input Sequence in Fasta Format and click the Submit Button to trigger the Expert System. OnClick a new Window opens and guides the user through the S4 Expert Pages.

Option "I will use BLAST algorithm on NCBI database": The input fields for BLAST parameters are displayed. Here the user may enter the corresponding Parameter values and click the BLAST button. OnClick the Blast Sequence Similarity search is executed and the user will be directed to Results page.

Option "I will use Fasta algorithm on EMBL-EBI database": The input fields for FASTA parameters are displayed. Here the user may enter the corresponding Parameter values and click the RUN FASTA button. OnClick the Fasta Sequence Similarity search is executed and the user will be directed to Results page.

6.2.3 Result Page

Purpose: Let the user view the results of his sequence similarity search. It also allows the user to save the profiles of his search and view the parameters of the search. If the results are not available, it displays the message "Result Not available" and all the widgets are disabled or hidden.

Widgets:

Enter Profile Name TextBox: allows the user to enter a profile name to save the profiles of the displayed result

Save Profile Button: OnClick saves the profile as requested by the user and refreshes the page with the message "Profile Added".

Show parameters CheckBox: On Selecting the Check box, the parameters of the search are displayed. On deselect the parameters are hidden.

Search Result Form: The Sequence Similarity Search Result is displayed depending upon the search type Blast or Fasta.

6.2.4 Profiles Page

Purpose: Allows the user to manage the profiles created in the Results Page and also allows the user to extract current results for the saved profile.

Widgets:

Profile Radio Button: Each radio Button option correspond to a result. The user may select any one of them.

View Profile CheckBox: If the user selects the checkbox, the corresponding profile is displayed. On deselect they are hidden.

GetResult Button: OnClick the user can retrieve the current result for the profile selected by the radio button and the user would be directed to Results Page.

Delete Profile Button: OnClick the user can delte the selected profile and the page would be refreshed.

6.2.5 Groups Page

Purpose: Allows the user to create new group and manage existing group. The user can also add members to the groups and share the profiles with the groups. Widgets:

Manage Users\Groups Radio Button: The user can select one of the three options. The options Manage Group, Manage Group Members and Share Profiles on selection displays the widgets to manage groups, Manage members of the group and share profiles respectively.

Option Manage Groups: Lets the user create a new group or delete an existing group. The user has to select a group from the Select Group DropdownBox and Click on Go to select a group. The user can delete the selected group. If the user needs to create a new group, the user has to select the New group from the DropDownBox widget and specify a name in New Group testbox.

Option Manage Users: Allows the user to view the existing group members for a selected group and delete the users or add new users to the group. The user has to select a group from the Select Group DropdownBox and Click on Go to select a group. The user can create new members

to the selected group by entering the users in the New Members textbox separated by ';'. The Member List checkbox consists of a check box corresponding every member of the group. The Onclick action of Delete User button deletes the user corresponding to the selected user.

Option Share Profile: Allows the user to share profiles with groups. The user has to select a group from the Select Group DropdownBox and Click on Go to select a group. The private profile textbox displays the private profiles of the user, the Shared profile textbox displays the already shared profile to the selected group. The user can move the profiles between the share profile and private profile. OnClick action of Save Changes Button leads to sharing the profiles in share profile textbox to all the members of the selected group and deleting the profiles moved to private result from shared profile.

6.2.6 S4 Page:

Purpose: Allows the user to decide search tools and parameters through the expert system.

Widgets: Are derived from S4 expert system discussed in [B14]. Please refer [B14] for detailed user manual.

CHAPTER SEVEN

CONCLUSION AND FUTURE DIRECTION

7.1 Conclusion

Sequence similarity search has been widely used by biologists in discovering functions, structure, and biochemical properties of novel biological sequences. There are numerous molecular sequence databases available online for the molecular biologists to conduct sequence similarity searches. It is very difficult for the molecular biologist to keep track of all the available sequence databases and the searches they conducted on different databases.

Smart Sequence Similarity Search System is a bioinformatics software program and it is a first step towards integrating the numerous molecular sequence databases available. Currently the system supports the Fasta search on the EMBL-EBI server and BLAST search on NCBI server. It provides a single, powerful user interface for building searches for the above mentioned molecular databases. It also allows the user to save his searches on our server, and to receive those whenever necessary thus helping researchers to maintain a COMPLETE set of search

data on their area of interest. To support group-oriented researches in academic environment, it also provides simple user interfaces to create groups among the users and share search data with other interested researchers.

The S4 is made possible by the NCBI service offered by the NCBI server and the WSFasta web service offered by

QBlAst the EBI server. The NCBI system is supported by the URLAPI that uses direct HTTP-encoded requests to NCBI web server. These encoded requests are directed to the NCBI cgi-bin program at the URL: http://www.ncbi.nlm.nih.gov/blast/Blast.cgi. The WSFasta web service is invoked by downloading the WSDL file available at URL:

http://www.ebi.ac.uk/Tools/webservices/wsdl/WSFasta.wsdl. The Apache Axis web services tool is utilized to convert the WSFasta WSDL to java classes. These auto-generated classes have API's to invoke WSFasta web service.

The S4 system is built around Java Servlet and JSP technology. JavaScript and Java Standard Tag Library have been utilized extensively to generate dynamic content of the web pages. The Apache Tomcat is used as webserver for

the project. The persistent data is stored at the web server and is supported by MySQL Database server. The database is connected to the middleware using Java Database Connectivity Driver.

7.2 Future Direction

The Smart Sequence Similarity Search System is a first step towards integrating several molecular databases. It can be extended in different directions as follows:

First of all, other popular molecular sequence databases can be identified and integrated, so that the web application would be one stop shop for all the sequence similarity search needs of molecular biologists.

Second, interfaces to automatically resubmit saved searches to the appropriate database server periodically on user selected results can be included. The new results can either be e-mailed to the user or saved at the server.

Third, a result comparison interface can be included to compare the search results obtained from different molecular sequence databases.

Finally API's can be developed to add new molecular sequence databases to the system by the user. This would let the user to select the database of his interest and add it to the S4 system as well as utilize the other features of S4.

BIBILIOGRAPHY

- [B1] Smith, T. F. and Waterman, M. S., "Identification of common molecular subsequences," J.Mol.Biol., vol. 147, no. 1, pp. 195-197, Mar.1981.
- [B2] Pearson, W. R. and Lipman, D. J., "Improved tools for biological sequence comparison," *Proc.Natl.Acad.Sci.U.S.A*, vol. 85, no. 8, pp. 2444-2448, Apr.1988.
- [B3] Altschul, S. F., Gish, W., Miller, W., Myers, E. W., and Lipman, D. J., "Basic local alignment search tool," *J.Mol.Biol.*, vol. 215, no. 3, pp. 403-410, Oct.1990.
- [B4] Chao, K. M., Pearson, W. R., and Miller, W., "Aligning two sequences within a specified diagonal band," *Comput.Appl.Biosci.*, vol. 8, no. 5, pp. 481-487, Oct.1992.
- [B5] Altschul, S. F., Madden, T. L., Schaffer, A. A., Zhang, J., Zhang, Z., Miller, W., and Lipman, D. J., "Gapped BLAST and PSI-BLAST: a new generation of protein database search programs," *Nucleic Acids Res.*, vol. 25, no. 17, pp. 3389-3402, Sept.1997.

- [B6] Pearson, W. R., "Comparison of methods for searching protein sequence databases," Protein Sci., vol. 4, no. 6, pp. 1145-1160, June1995.
- [B7] Rognes, T. and Seeberg, E., "Six-fold speed-up of Smith-Waterman sequence database searches using parallel processing on common microprocessors," *Bioinformatics.*, vol. 16, no. 8, pp. 699-706, Aug.2000.
- [B8] Henikoff, S. and Henikoff, J. G., "Performance evaluation of amino acid substitution matrices," *Proteins*, vol. 17, no. 1, pp. 49-61, Sept.1993.
- [B9] Vingron, M. and Waterman, M. S., "Sequence alignment and penalty choice. Review of concepts, case studies and implications," *J.Mol.Biol.*, vol. 235, no. 1, pp. 1-12, Jan.1994.
- [B10] Pearson, W. R., "Using the FASTA program to search protein and DNA sequence databases," *Methods Mol.Biol.*, vol. 24 pp. 307-331, 1994.
- [B11] IEEE Std.830-1998. IEEE Recommended Practice of Software Requirements Specifications. 1998.

[B12] Pillai, S. et al., "SOAP-based services provided by the European Bioinformatics Institute," Nucleic Acids Res. 33(1):W25-W28 (2005).

[B13] Harte, N. et al., "Public web-based services from the European Bioinformatics Institute," Nucleic Acids Res., 32, 3-9 (2004).

[B14] Chen Zhuo, "Smart Sequence Similarity Search System," "Master" thesis, Dept. Computer Science, California State University, San Bernardino, 2004

APPENDIX A

LIST OF DATABASE TABLES

Table Name:S4USER			
Field Name	Туре	Кеу	Extra
Userid	int	Primary	Autoincrement
Username	Varchar(50)		
Password	Varchar(8)		

Table Name:S4PROFILE			
Field Name	Туре	Кеу	Extra
PROFILEID	INT (5)	Primary	AUTOINCREMENT
Username	Varchar (50)		
Profilename	Varchar (50)		
Type	Varchar (5)		
Date	Date		

Table Name: S4BLAST			
Field Name	Туре	Кеу	Extra
Profileid	INT (5)	FOREIGN	Autoincrement
		KEY	
		References	
		PROFILE	
		(PROFILEID)	

		ONDELETE	
		{CASCADE}	
Profilename	Varchar(50)		
COMPOSITION_	VARCHAR(10)		
BASED_STATISTICS			
MYDATABASE	VARCHAR(10)		
DB_GENETIC_CODE	VARCHAR(10)		
ENDPOINTS	VARCHAR(10)		
ENTREZ_QUERY	VARCHAR(10)		
EXPECT	VARCHAR(10)		
FILTER	VARCHAR(10)		
GAPCOSTS	VARCHAR(10)		
GENETIC_CODE	VARCHAR(10)		
HITLIST_SIZE	VARCHAR(10)		
I_THRESH	VARCHAR(10)		
LAYOUT	VARCHAR(10)		
LCASE_MASK	VARCHAR(10)		
MATRIX_NAME	VARCHAR(10)		
NUCL_PENALTY	VARCHAR(10)		
NUCL_REWARD	VARCHAR(10)		
OTHER_ADVANCED	VARCHAR(10)		
PERC_IDENT	VARCHAR(10)		

PHI_PATTERN	VARCHAR(10)	
PROGRAM	VARCHAR(10)	
QUERY	VARCHAR(7999)	
QUERY_BELIEVE_	VARCHAR(10)	
DEFLINE		
QUERY_FROM	VARCHAR(10)	
QUERY_TO	VARCHAR(10)	
SEARCHSP_EFF	VARCHAR(10)	
SERVICE	VARCHAR(10)	
THRESHOLD	VARCHAR(10)	
UNGAPPED_ALIGNMENT	VARCHAR(10)	
WORD_SIZE	VARCHAR(10)	

TABLE NAME:S4FASTA			
Field Name	Туре	Кеу	Extra
PROFILEID	INT	FOREIGN KEY	
		References	
		PROFILE	
		(profileID)	
		ONDELETE	
		{CASCADE}	
PROFILENAME	VARCHAR(10)		

INPUTSEQUENCE	VARCHAR(7999)	
Program	VARCHAR(20)	
Mydatabase	VARCHAR(30)	
Moltype	VARCHAR(15)	
Histogram	VARCHAR (5)	
IIISIOGRAM	VARCHAR(5)	
NUCLEOTIDE	VARCHAR(5)	
Topstrand	VARCHAR(5)	
Bottomstrand	VARCHAR(5)	
Gapopen	INT(3)	
Gapext	INT(3)	
GALEAI	1111 (3)	
Scores	INT(3)	
ALIGNMENTS	INT(3)	
KTUP	INT(2)	
Matrix	varchar (10)	
EUPPER	FLOAT	
LOIIER		
Elower	FLOAT	
	(1.0)	
Dbrange	varchar (10)	
SEQRANGE	VARCHAR (10)	
Outformat	varchar (5)	
Async	VARCHAR (4)	
ASINC	VARCHAR (4)	
Email	VARCHAR (20)	

TABLENAME:S4GROUP			
Field Name	Туре	Кеу	Extra
GROUPID	INT(5)	PRIMARY	AUTOINCREMENT
GROUPNAME	(50)		
OWNER	VARCHAR(50)		

TABLENAME:S4GROUPMEMBERS			
Field Name	Туре	Кеу	Extra
GROUPID	INT(5)	FOREIGN KEY	
		REFERENCES	
		S4GROUP	
		(GROUPID)	
		ON DELETE	
		{CASCADE}	
GROUPNAME	VARCHAR(50)		
MEMBERS	VARCHAR(50)		

TABLENAME:S4SHAREPROFILE				
Field Name	Туре	Кеу	Extra	
GROUPID	INT(5)	FOREIGN KEY		
		REFERENCES		

		S4GROUP	
		(GROUPID)	
		ON DELETE	
		{CASCADE}	
PROFILEID	INT(5)	FOREIGN KEY	
		REFERENCES	
		S4PROFILE	
		(PROFILEID)	
		ON DELETE	
		{CASCADE}	